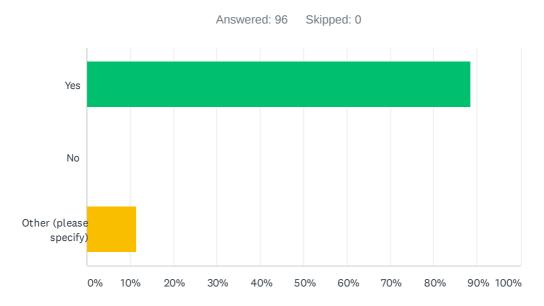
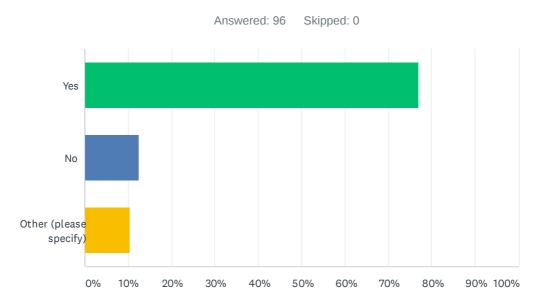
Q1 Are you able to access the Home Learning for your child?



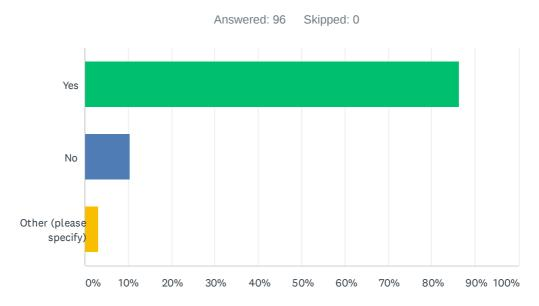
ANSWER CHOICES	RESPONSES	
Yes	88.54%	85
No	0.00%	0
Other (please specify)	11.46%	11
TOTAL		96

Q2 Is your child able to complete all or most of the tasks each day?



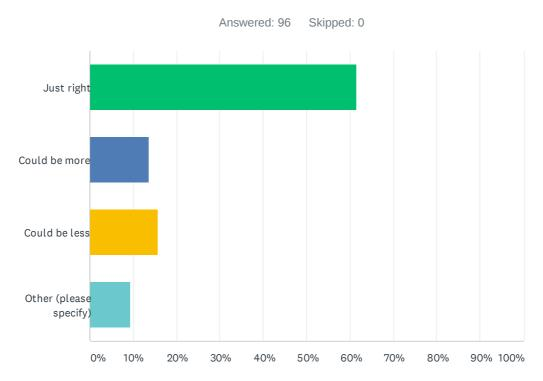
ANSWER CHOICES	RESPONSES	
Yes	77.08%	74
No	12.50%	12
Other (please specify)	10.42%	10
TOTAL		96

Q3 Are you happy with the variety of activities?



ANSWER CHOICES	RESPONSES	
Yes	86.46%	83
No	10.42%	10
Other (please specify)	3.13%	3
TOTAL		96

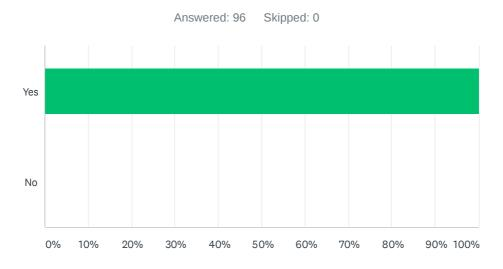
Q4 Are you happy with the quantity of activities?



Home Learning Questionnaire

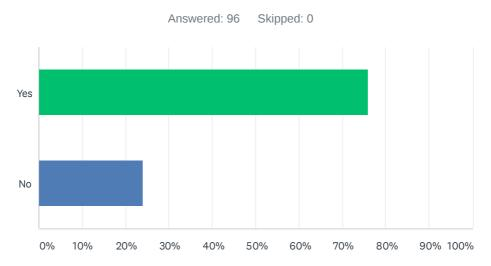
ANSWER CHOICES	RESPONSES	
Just right	61.46%	59
Could be more	13.54%	13
Could be less	15.63%	15
Other (please specify)	9.38%	9
TOTAL		96

Q5 Do you know how to contact the school by email?



ANSWER CHOICES	RESPONSES	
Yes	100.00%	96
No	0.00%	0
TOTAL		96

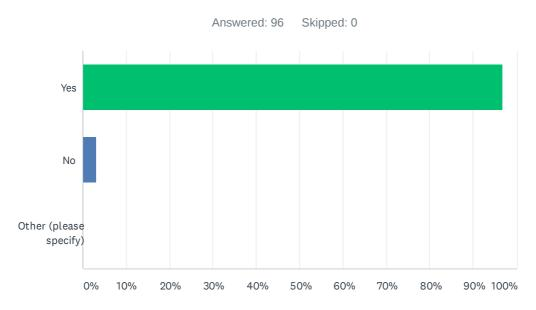
Q6 Do you know how to contact the school by mobile phone?



Home Learning Questionnaire

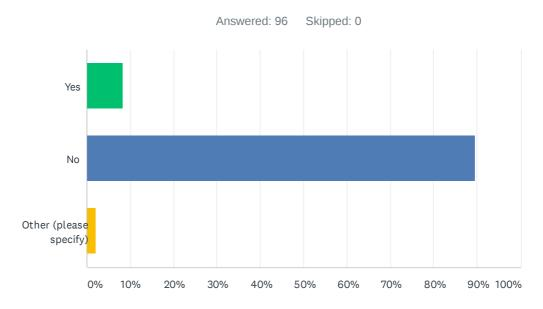
ANSWER CHOICES	RESPONSES	
Yes	76.04%	73
No	23.96%	23
TOTAL		96

Q7 Are you aware of the criteria for children allowed to attend school during lockdown?



ANSWER CHOICES	RESPONSES	
Yes	96.88%	93
No	3.13%	3
Other (please specify)	0.00%	0
TOTAL		96

Q8 Does your child attend school for some or all of the time?



Home Learning Questionnaire

ANSWER CHOICES	RESPONSES	
Yes	8.33%	8
No	89.58%	86
Other (please specify)	2.08%	2
TOTAL		96

Q9 What are we doing well?

Answered: 84 Skipped: 12

Q10 How could we improve?

Answered: 80 Skipped: 16